

KTM Superduke 1290
Engine Guard
Installation Instructions


Installation Instructions



Kit Contents PRN013616

- (A) 1 x Lower Bracket
- **B** 1 x Upper Bracket
- © 1 x M8 x 16 Black Button Bolt
- D 1 x M8 Washer
- © 2 x M6 Washer
- © 2 x Spacer
 - © 2 x Grommet
 - (H) 4 x M6 x 12 Black Button Bolt





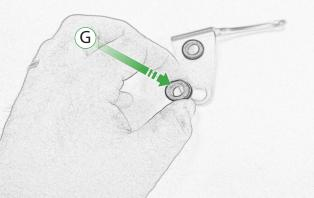






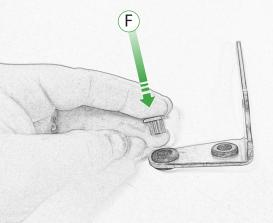




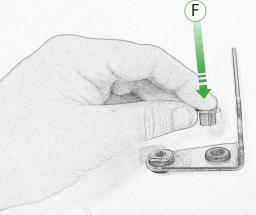




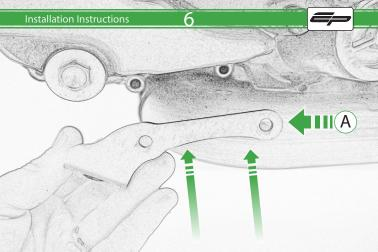


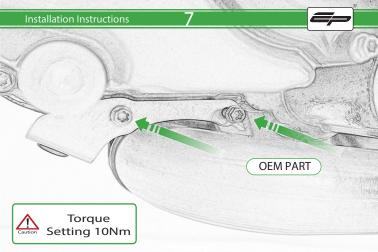


Installation Instructions




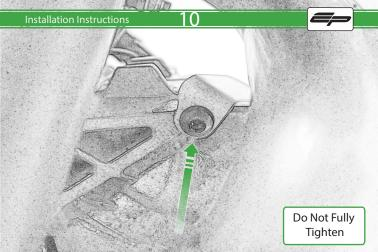




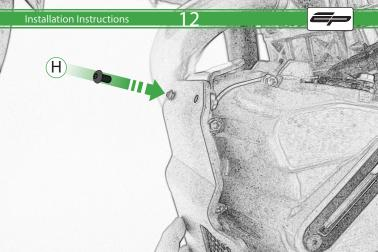


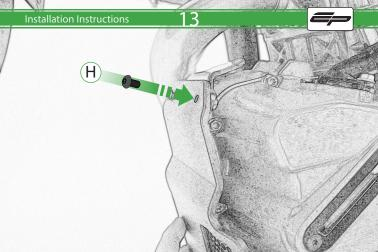


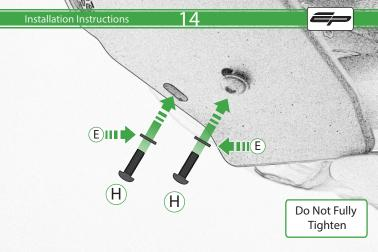


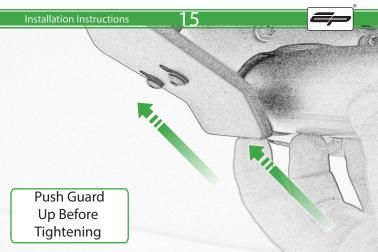


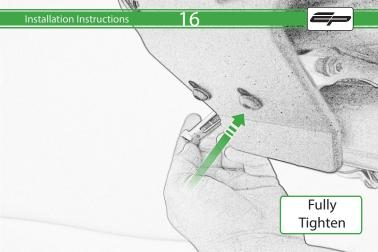


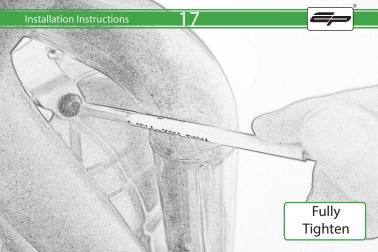
















ESSENTIAL CHECKS /



It is recommended that periodic inspections are made to ensure that all bolts are tightend to the specified torque settings.

Should the bike be involved in an accident a thorough inspection should be made and any components that have taken an impact, no matter how small, be replaced





www.evotech-performance.com