

Kawasaki Z650 Crash Protection

Installation Instructions

## Installation Instructions

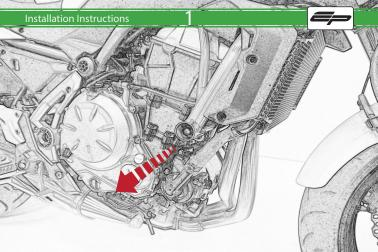



Product No: PRN013644

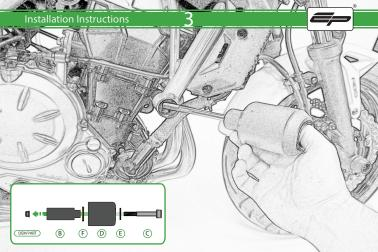
Kit Contents

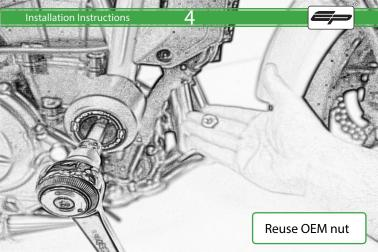
- A 1 x Long Spacer L/H Side
- B 1 x Short Spacer R/H Side
- © 2 x M10 x 190 Caphead
  © 2 x Bobbin Head
- © 2 x bobbili i leau
- © 2 x M10 Washer
- F 2 x Polyurathane Washer

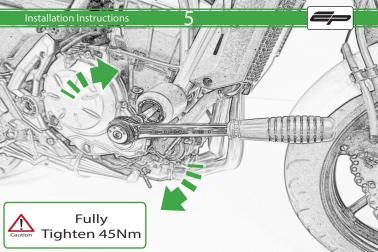






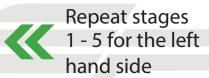





















## /\ ESSENTIAL CHECKS /\



It is recommended that periodic inspections are made to ensure that all bolts are tightend to the specified torque settings.

Should the bike be involved in an accident a thorough inspection should be made and any components that have taken an impact, no matter how small, be replaced

