

www.evotech-performance.com
KTM 1290 Super Duke R Radiator Guard
Installation Instructions

## **Installation Instructions**




## Kit Contents PRN014794

- A 8 x Rubber Bungs
- B 2 x Spacer
- © 2 x M5 x 16mm

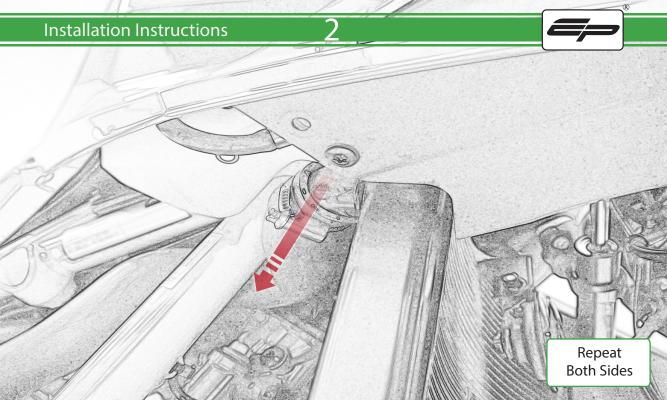


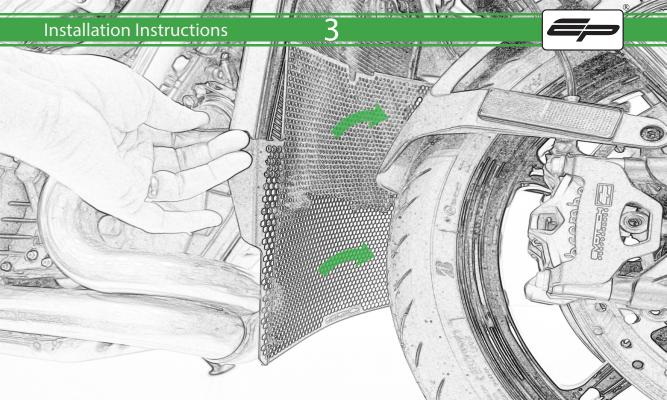


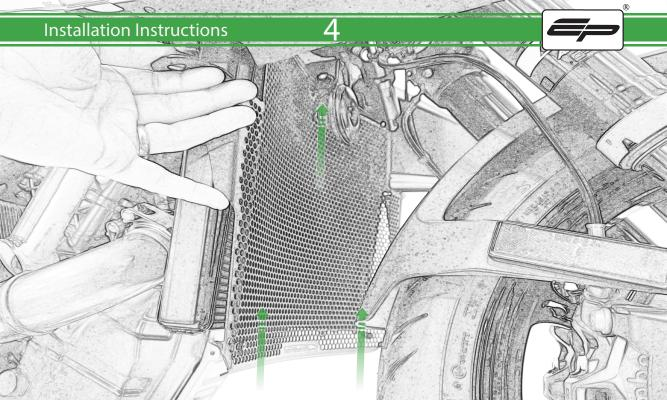


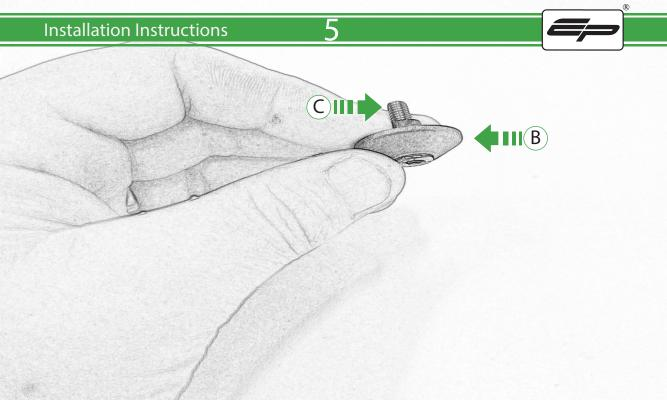
Locate round holes amongst hexagons.

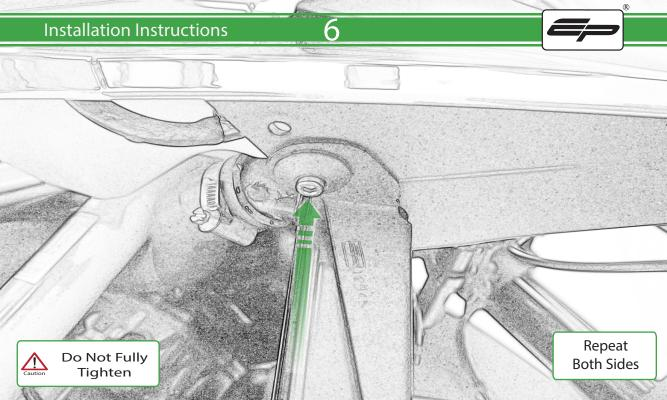
Push Rubber Spacer through from the back of the guard so Hexagonal shape sits on the front face




















It is recommended that periodic inspections are made to ensure that all bolts are tightend to the specified torque settings.

Should the bike be involved in an accident a thorough inspection should be made and any components that have taken an impact, no matter how small, be replaced





www.evotech-performance.com