

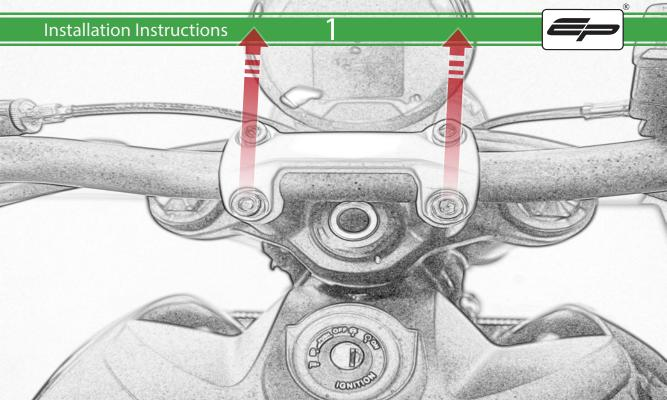
www.evotech-performance.com
Generic Bar Clamp
Garmin Sat Nav Mount Instruction



Kit Contents

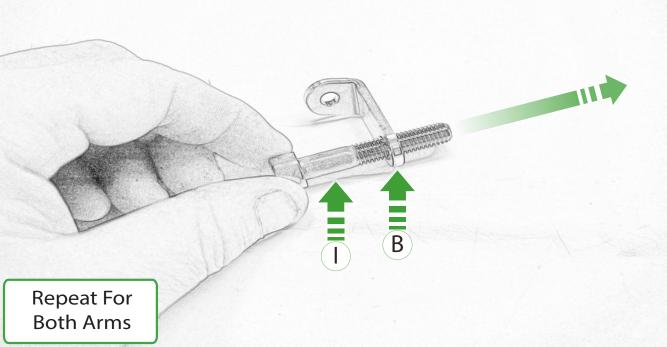
- (A) 1 x Pivot Plate
- **B** 1 x Left Hand Arm
- © 1 x Right Hand Arm
- D 1 x Garmin Plate
- (E) 2 x Lobe Screw
- F 2 x M5 x 8mm Black Button Head Bolt
- © 2 x Spacer
- (H) 2 x M5 x 12 Caphead Bolt
- ① 2 x M8 Caphead Bolt
- ① 4 x M4 x 10mm Black Button Head Bolts





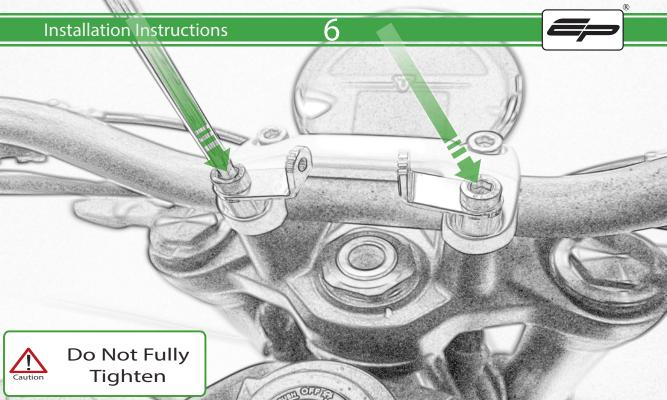



















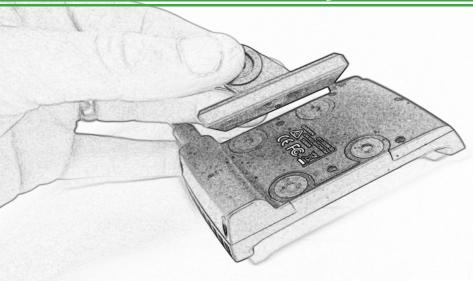







9



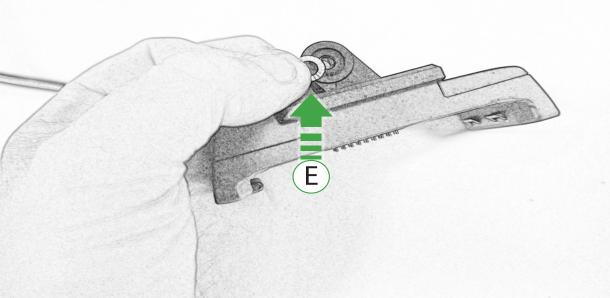


<u>10</u>



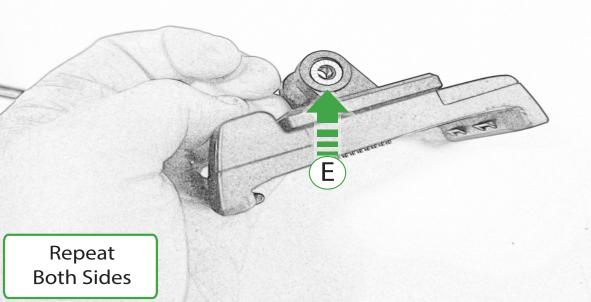


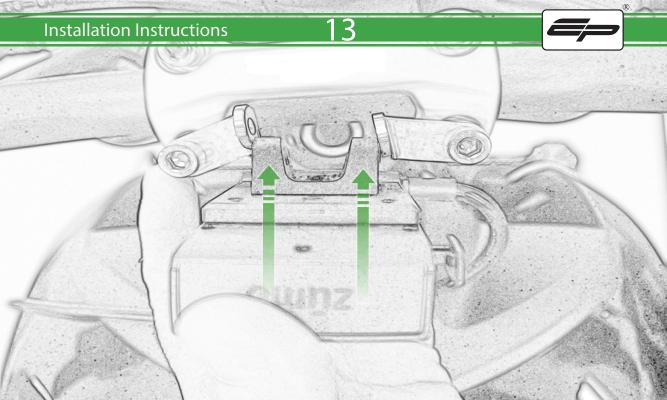




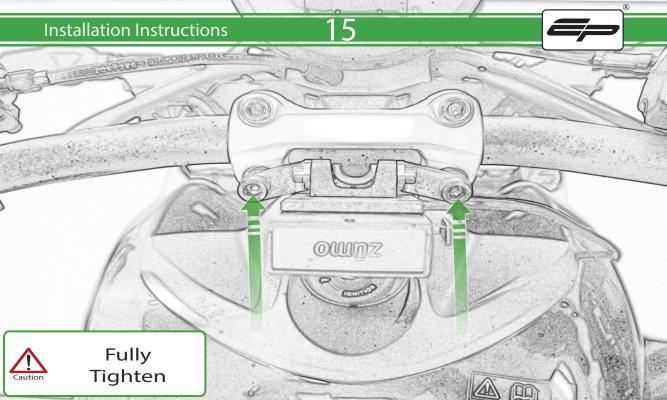
















It is recommended that periodic inspections are made to ensure that all bolts are tightend to the specified torque settings.

Should the bike be involved in an accident a thorough inspection should be made and any components that have taken an impact, no matter how small, be replaced





www.evotech-performance.com